



3Q18 Earnings Presentation

dri@santosbrasil.com.br +55 11 3279-3279



Operating indicators – 3Q18

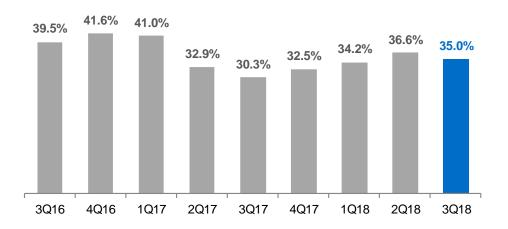


Operating indicators

(units)	3Q18	3Q17	Change %
PORT TERMINALS			
Quay Operations - Containers	288,798	238,559	21.1%
Full Containers	226,448	193,447	17.1%
Empty Containers	62,350	45,112	38.2%
Quay Operations - General Cargo (tons)	39,527	26,867	47.1%
Warehousing Operations	33,454	29,774	12.4%
LOGISTICS			
Warehousing Operations - Containers	14,691	12,673	15.9%
VEHICLE TERMINAL			
Vehicles handled	56,118	74,080	-24.2%
Exports	41,055	70,617	-41.9%
Imports	15,063	3,463	335.0%

- 21.1% increase of total containers handled in the quarter;
- The full/empty container mix reached at 81.1% full ratio in 3Q18;
- Santos Brasil Logistica's warehousing volume up 15.9%;
- 56,118 vehicles handled in TEV (-24.2% YoY);

Tecon Santos' market share*

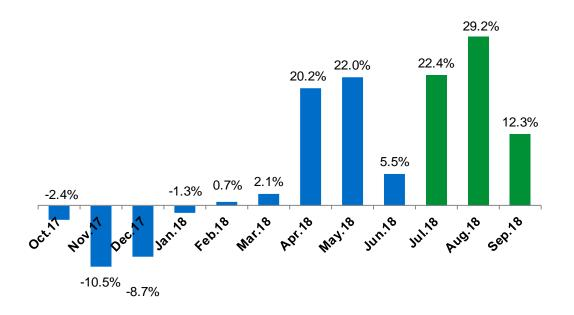


Operating indicators

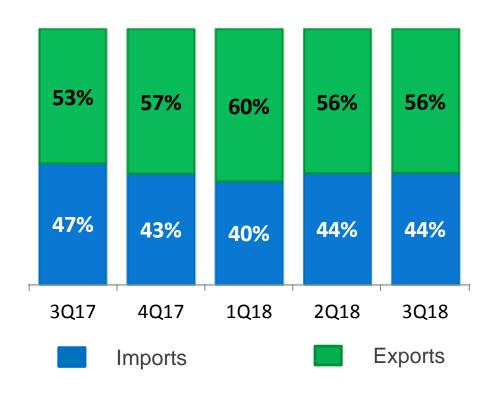
Port terminals



% YoY Container handling monthly comparison



Full Containers (Long Haul) Imports vs. Exports



Financial indicators – 3Q18

Consolidated



Income statement

(R\$ million)	3Q18	3Q17	Change %
Net Revenue	255.7	207.4	23.3%
Port Terminals	176.6	142.4	24.0%
Logistics	67.4	54.8	23.0%
Vehicle Terminal	15.5	13.6	14.0%
Cancellations	-3.8	-3.4	11.8%
Cost of Services Rendered	176.0	160.1	-9.9%
Operating Expenses	49.7	31.7	-56.8%
EBITDA	60.7	49.4	22.9%
EBITDA Margin	23.7%	23.8%	-0.1 p.p.
EBITDA Pro Forma	40.0	29.0	37.9%
Non-recurring itens	5.9	-11.7	
Adj. EBITDA Pro Forma	45.9	17.3	165.3%
Adj. EBITDA Margin Pro Forma	18.0%	8.3%	9.6 p.p.
Depreciation and Amortization	30.8	33.9	-9.1%
Financial Result	-15.0	-15.7	-4.5%
Income and Social Contribution taxes	-5.8	-0.8	625.0%
Net Profit / Loss	9.1	-1.0	-

Indebtedness profile

Currency	09/30/2018	09/30/2017	Change %
BRL	95.4	116.1	-17.8%
Foreign	5.3	6.5	-18.5%
BRL	92.1	110.6	-16.7%
Foreign	16.0	1.3	1130.8%
	208.8	234.5	-11.0%
	247.7	232.3	6.6%
	-38.9	2.1	-1952.4%
	-0.37 x	0.03 x	
	BRL Foreign BRL	BRL 95.4 Foreign 5.3 BRL 92.1 Foreign 16.0 208.8 247.7 -38.9	BRL 95.4 116.1 Foreign 5.3 6.5 BRL 92.1 110.6 Foreign 16.0 1.3 208.8 234.5 247.7 232.3 -38.9 2.1













<u>dri@santosbrasil.com.br</u> +55 (11) 3279-3279





Disclaimer

Forward-looking statements in this document concerning the business prospects and growth of Santos Brasil Participações S.A. and it's controlled companies, as well as any other estimates, are merely projections based exclusively on management's current expectations. Such expectations essentially depend upon future market conditions – globally and in Brazil – and should not be regarded as binding upon the Company.